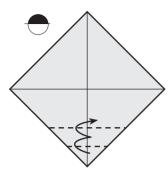
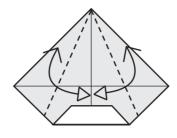
Waaaaaah!!!! © Gilad Aharoni (Israel) 2003

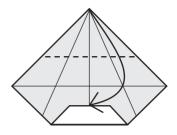
Low Intermediate A 15cm (6î) square makes a 12cm (4.5î) wide model. Dedicated to Jonathan Jackson-Golan.



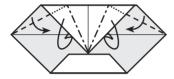
1. Start with a square, colored side up. Fold bottom corner over and over.



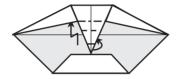
2. Fold and unfold along angle bisectors.



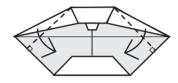
3. Valley fold top to edge.



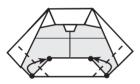
4. Swivel sides inside.



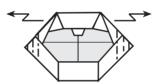
5. Pleat inside, and fold tip of tooth behind.



6. Valley fold the sides in.



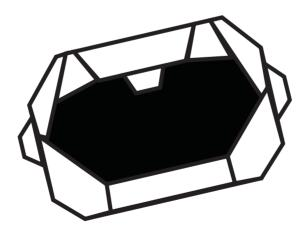
7. Valley fold the sides in, dot to dot.



8. Pleat, and mountain fold tip of ears.



9. Mountain fold top and bottom to taste.



10. Waaaaaaah!!!! Quick! Fold a bottle!